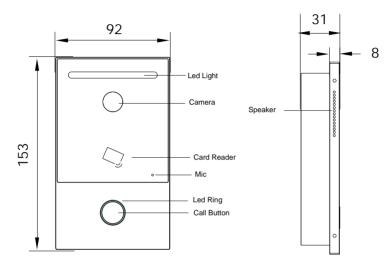
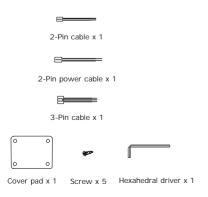
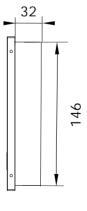
Product Overview



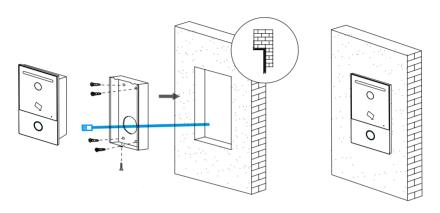
Accessories





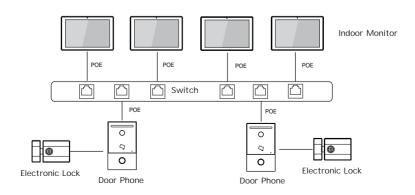
With mounting box

Installation



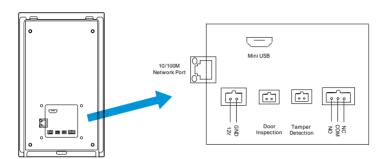
Cut a hole on wall slightly bigger than 146*32mm to fit in the mounting box, use screws to fix it in the wall. Clip in the upper two hooks of the mouning box to the device, and screw it tight at the bottom.

Network Topology

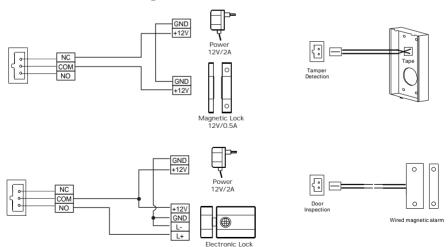


In-wall Mounting Installation Quick Guide

Device Wiring



Unlock Wiring



Notice information:

For the system configuration, please visit http://en.taichuan.com/service/Or contact us by:

Technical support email: globalmarket@taichuan.com

Telephone: +86-756-8665853

12V/0.5A